

CSL/2020-21/165 31st August, 2020

То

BSE Limited National Stock Exchange of India Limited

Corporate Relationship Department Exchange Plaza

1st Floor, New Trading Ring

Bandra Kurla Complex

Bandra Kurla Complex

Rotunda Building, P J Towers Bandra (East)
Dalal Street, Fort, Mumbai – 400001. Mumbai – 400051.

Scrip Code :532443
Scrip ID: CERA
Scrip Code: CERA

Dear Sir/Madam,

Sub.: Intimation of Analyst / Investor Meetings

Pursuant to Regulation 30 of SEBI (Listing Obligation and Disclosures Requirements) Regulations, 2015, we would like to inform you that the management of CERA Sanitaryware Limited is scheduled to attend the following conferences/Investor meetings,

Date	Туре	Venue						
2 nd September, 2020	16 th Annual Global Investor	ZOOM						
	Conference organized by MOTILAL	Application						
	OSWAL							
9 th September, 2020	Asian Markets Securities Pvt Ltd	Zoom						
	(AMSEC) "THE AMSEC CONNECT-2"	Application						
24 th September, 2020	Virtual MidCap Conference,	Microsoft Teams						
	Equirus Securities	Application						

NOTE: Dates are subject to changes. Changes may happen due to exigencies on the part of investors/company

Kindly find attached the Investor Presentation, which would be discussed during the meeting. The presentation is also uploaded on the Company's website.

We hope you will find the above in order and take necessary action in the matter.

Thanking you,

For Cera Sanitaryware Limited,

Hemal Sadiwala Company Secretary

Kalinoale-

Encl: As Above

Cera Sanitaryware Limited

Corporate Presentation





Disclaimer

This presentation and the accompanying slides (the "Presentation"), which have been prepared by Cera Sanitaryware Limited company, have been prepared solely for information purposes and do not constitute any offer, recommendation or invitation to purchase or subscribe for any securities, and shall not form the basis or be relied on in connection with any contract or binding commitment whatsoever. No offering of securities of the Company will be made except by means of a statutory offering document containing detailed information about the Company.

This Presentation has been prepared by the Company based on information and data which the Company considers reliable, but the Company makes no representation or warranty, express or implied, whatsoever, and no reliance shall be placed on, the truth, accuracy, completeness, fairness and reasonableness of the contents of this Presentation. This Presentation may not be all inclusive and may not contain all of the information that you may consider material. Any liability in respect of the contents of, or any omission from, this Presentation is expressly excluded.

This presentation contains certain forward looking statements concerning the Company's future business prospects and business profitability, which are subject to a number of risks and uncertainties and the actual results could materially differ from those in such forward looking statements. The risks and uncertainties relating to these statements include, but are not limited to, risks and uncertainties regarding fluctuations in earnings, our ability to manage growth, competition (both domestic and international), economic growth in India and abroad, ability to attract and retain highly skilled professionals, time and cost over runs on contracts, our ability to manage our international operations, government policies and actions regulations, interest and other fiscal costs generally prevailing in the economy. The company does not undertake to make any announcement in case any of these forward looking statements become materially incorrect in future or update any forward looking statements made from time to time by or on behalf of the company.



CERA





Company Overview





Covid Related Opportunities





Management team & Shareholding





ESG, Technology and R&D





Marketing and Customer Connect





Financial Overview





Premier Sanitaryware Company in India



Rich Legacy of

~40 years

Market Leader in India for Sanitaryware

Largest
Sanitaryware facility in India

ZERO

Debt Company

11%
PAT CAGR
(6 year)

Rs.268 cr Cash and Cash Equivalents* 260% Rate of Dividend - FY20 2,544
Employees with a Teeth-to-tail ratio of 0.97

56 Sanitaryware258 FaucetwareNew products introduced

during FY20

Total touch free products

Rated AA
(CARE)*
For Long Term Debt

Rated A1+
(CRISIL)*

**Short Term Debt



Robust Financial Position and Protocols



Zero Debt Company

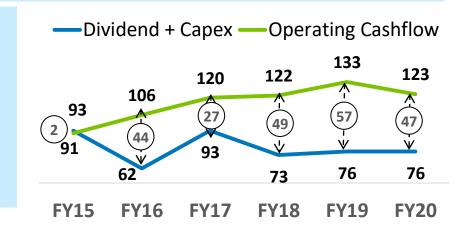
- Cash and Cash Equivalents of Rs.268 crore; primarily liquid investments
- No Contingent Liabilities for Joint Ventures

Sharp Focus on Efficient Capital Management

- Industry leading RoCE 25.46%¹ (without considering Cash & Cash equivalents)
- Fixed Asset turnover of ~3.6x¹
- Uniform organization-wide policy to monitor receivables credit not used to drive revenues
- ERP automatically shuts down fresh supplies to vendors with dues in excess of 45-60 days

Free Cash Flow Positive with Robust Cash Position

- Consistent cash generation each year
- Annual Capex requirement < Free Cash flow generation
- Increasing gap between annual cash flow generation less dividend outflow and capex
- Regularly paid dividends for the last 30 years +



Financial Discipline is Central to the growth strategy



Marquee Clients

CERA

Key Institutional Clients





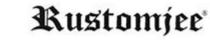
























ABAD

A LEGACY OF TRUST

TRUST. IT'S WHAT WE BUILD

DS-MAX PROPERTIES





BUILDING A BETTER LIFE















unımark



Key Government and PSU's Patrons















































































Witnessing high demand for touch-free, anti-bacterial & sensor-based products



Self cleaning closets, automatic sanitization, touch free taps and anti microbial products are expected to replace conventional products and form a bulk of future demand

Products for Post Covid-19 World:

- > Anti-microbial Products ensuring zero retention of bacteria
- > Sensor Products elevating hygiene through zero contact
- Green Products ensuring conservation of water



- Nano glazed surface ensures utmost hygiene
- Stain resistant & water repellent
- Scratch resistant







Antibacterial Seat Cover



Wall mounted sensor tap





Deck/table mounted sensor tap



Witnessing high demand for touch-free, anti-bacterial & sensor-based products

CARNIVAL RIMLESS

Products for Post Covid-19 World:



- Trap glazed Better hygiene and improved flushing
- Rimless easy to clean, better hygiene
- Saves upto 35% water (3.9/2.3 LPF)

CARLTON RIMLESS



CUTINA

- Trap glazed Better hygiene and improved flushing
- Clean rim Prevents splashing, easy to clean and hygiene

CERA



CONVENTIONAL RIMLESS

• Better hygiene for every home



Promoters







Mr. Vikram Somany Founder and CMD

- B.Sc., FCMI (U.K.)
- Founded the business in 1980
- Deep industry knowledge and experience
- Hands on involvement
- Initiation and execution of strategy
- Drives High Governance Standards

Mrs. Deepshikha Khaitan Joint Managing Director and Vice Chairperson

- B.Sc. Hons. (Economics), LLB
- Actively associated with CERA for over 8 years
- Involved in Design Innovation, Product, R&D, Channel **Outreach and Sales**
- Driving equal focus on profitability & product development



Leadership Team





Mr. Atul Sanghvi CEO & Executive Director

- MBA in Marketing; experience of 35 years
- Part of CERA leadership for over 21 years
- In charge of all aspects of manufacturing, marketing and corporate affairs



Mr. Rajesh B Shah CFO / COO (Fin. & Comm.)

- B.Com & ACA; experience of 34 years
- 34 Years with CERA
- Leads Finance, commercial, banking, budgeting and cost control functions



Mr. Ayush Bagla Executive Director

- B.A (Business) from Franklin & Marshall College, USA
- 24 year experience in Fund Management and Private Equity
- Managing Investor Relations & Strategic Planning initiatives



Mr. P. K. Shashidharan President – Marketing

- M.A. (English); experience of 39 years
- 28 years with CERA
- Brand custodian of CERA
- Devising media, marketing and positioning strategies and their execution



Mr. Abbey Rodrigues President – Sales

- B. Com, PGDMSM; experience of 25 years
- 23 years with CERA
- Manages the pan India sales team
- Leads the sales function, dealer interactions, market feedback, CRM



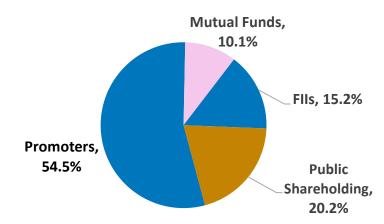
Mr. Inderjit J Singh Vice President Production

- A mechanical engineer, founded
 Faucetware manufacturing for CERA
- 13 years with CERA
- A 43 year veteran in the faucets industry
- Responsible for production and development activities of faucets
- He has been a part of developing polymer plant

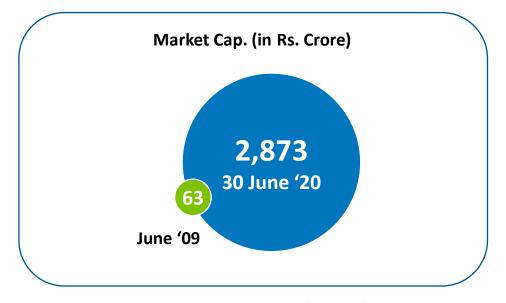


Ownership and stakeholder value creation

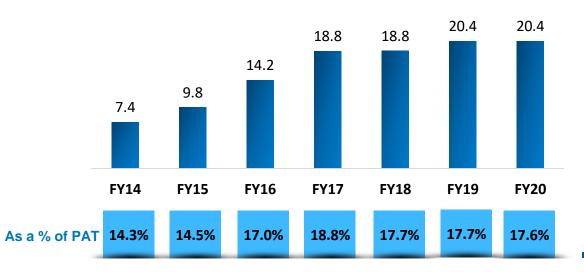




Key Institutional Shareholders	As on 30 June, 2020			
Nalanda India Equity Fund Ltd.	10.0%			
UTI	4.2%			
India 2020 II Ltd.	3.6%			
DSP Small Cap Fund	3.3%			
HDFC Life Insurance Company Ltd.	2.8%			
L&T MF	2.1%			
Old Well Emerging Markets Master Fund	1.2%			
Vijay Kedia	1.1%			
Invesco	0.7%			
Emerging Markets Core Equity Of Dfa Investment Dimensions	0.5%			
Reliance Equity Opportunities AIF Scheme	0.5%			
Singular India Opportunities Trust	0.3%			
Union Small Cap. Fund	0.2%			
IDFC Emerging Businesses Fund	0.2%			
BOI AXA	0.1%			
Other Institutional shareholders	2.0%			
Total	32.8%			



Dividend Distributed (Rs. cr.)





Large-Scale and Optimized Manufacturing






Quality Control and Process Excellence.. 1



Rapid Technology Adoption –Robotics for Sanitaryware and Faucet Finishing

Sanitaryware Robotic Pressure Casting:




For producing high end sanitaryware in large quantities

Sanitaryware Robotic Glazing:



For uniform and faster glazing ensuring smooth surface with minimum wastage

Faucet
Robotic
Surface
Grinding:



Helps in uniform coat of chromium plating that will lead to surface endurance

Faucet
Peeling
Machine:



For impeccable body finish



Quality Control and Process Excellence.. 2



R&D Facilities lead to better ergonomics designs

Latest R&D
Centre and QC
Lab
(Approved by
IAPMO)





Products rigorously tested for quality before they reach markets

Sanitaryware Mould Making





Mould are crafted with design and technology in mind by mould designers



Design Excellence and deep technology imprint



design

First Sanitaryware **Company to** design and install 3D printers





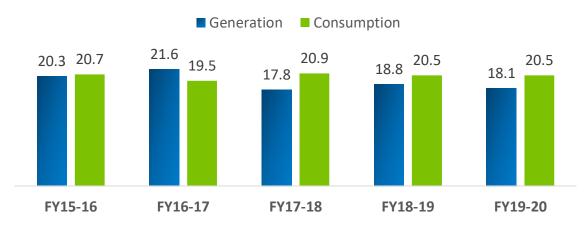
Successfully installed 3D printers which has considerably shortened the duration for conversion of concept into launch for new designs



Concerted Focus on ESG... 1



Annual Green Energy Generation & Consumption Mill KWH





Environment

- Sustainability is at the heart of CERA's being. Amongst various initiatives:
 - Non-Conventional Energy generation via wind and solar was initiated in the year 1995
 - Capacity of Non-Conventional Energy generation of the company is 10.325 M.W
 - Sanitaryware and Faucetware plants in Gujarat meet 90% of the energy needs through non conventional captive generation
 - 100% of Sanitaryware production energy needs met through natural gas
 - Natural gas being procured at open market pricing and isolated wells at substantially lower prices
- > Appreciated and acknowledged by customers as a completely sustainable and 'green' Vendor



Concerted Focus on ESG... 2

CERA

Social

- CERA is involved in various social welfare activities and has always considered social contribution a primary objective
- ➤ Encouraging of diversity of religion and gender in the organisation
- Regularly undertakes Education Programmes, Health Programmes, Skill Development classes and distribution of scholarships under its CSR programme







Governance

- ➤ Adhering to Best Corporate Governance Practices since inception
- High Ethical standards followed in dealings with all stakeholders
- ➤ Clean Balance Sheet: No major qualification by Auditors in the Company's history





Strong Brand Promise



- CERA's product portfolio encompasses every aspect of the price and design matrix

- Niche brands for deeper engagement with varied customer and market segments



MASS















Comprehensive geographical footprint





Main Plant

Tile Mfg. plants

2 10 CERA Style Studios

152 CERA Style Galleries 14,000 + Trade Partners

Gearing up with increase in sales and trade				
Network as on June 2020				
	Total*			
Dealer	3,631			
Retailer	11,306			
Total	14,937			

After sales team strength - June 2020 570

^{*}Total may differ as there are common dealers who would have taken up one or more product ranges

Multi layered Marketing Infrastructure.. 1





- ➤ 10 CSS: Ahmedabad/Bangalore/Chennai/Mumbai/ Kolkata/Morbi/Thiruvananthapuram/Chandigarh /Hyderabad/Cochin
- Discerning customers including influencer's can touch and feel products
- ➤ No sales orientation/pressure
- ➤ The average size these company owned showroom are approx. 7,000 sq.ft.
- ➤ With more than 14,000 sq.ft. of display, Hyderabad CSS is the largest company showroom in this industry
- Hyderabad, Cochin recently opened











Multi layered Marketing Infrastructure.. 2



Exclusive CERA Display Centre

- > 152 CSGs: Covering pan India (Dealer Owned)
- Complement/Substitute CSS
- Filters include showroom location, size of display area allocated, sales turnover history and commitment of the dealer
- Exclusive display in a marked area that will highlight products
- > Trained sales team helping purchase decisions of customers
- ➤ Minimum size of showroom averages 1,000 sq. ft
- Saraswathi Enterprises Kerala is the largest showroom amongst CSGs with an area of 7,700 sq.ft.



Multi layered Marketing Infrastructure.. 3



Exclusive CERA Retailer

- Enhances retail experiences, retailer owned
- Currently 430 Style Centre operational
- Over 600 CSCs planned in the next 2 financial years
- Retailer does not have to pay for display furniture











Multi layered Marketing Activities.. 4



Consistent investments in several Branding and promotional activities to enhance overall market potential by:

Creating a strong brand recall in consumers minds

CERA
celebrates
homes
with
'Kuch Pal
Ghar Ke
Naam'
campaign







- The recent multimedia campaigns have been featured in TV commercials, press, outdoor pieces and digital
- The three film ad campaigns beautifully showcases CERA's range of Tiles, Faucets and Sanitaryware




Multi layered Marketing Activities.. 5

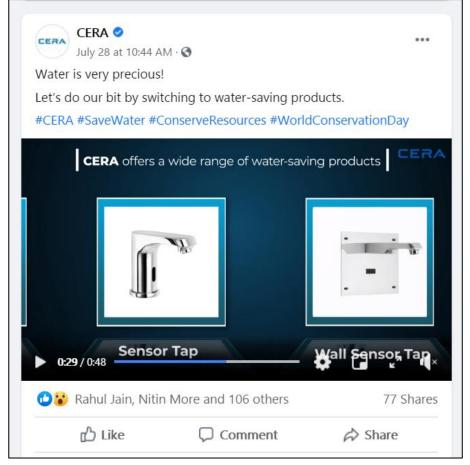


Cera's recent digital campaigns are based on products with future ready technology and communications aligned with current trends

'Cera' brand active on multiple Social Media platforms







'Cera Live' - an initiative in which buyers can see products through video call





Customer Focused and Customer Centric



After Sales
Servicing
Team – On
Company's
Books

- 13 service offices
- 25 officers attending technicians
- 140 technicians to attend complaints spread across every state
- Periodical training on products for better quality service



Mobile app for customers to register complaints Mobile app for trade as well to register complaints of their clients

Complaints closed within 1 to 2 working days







Customer App

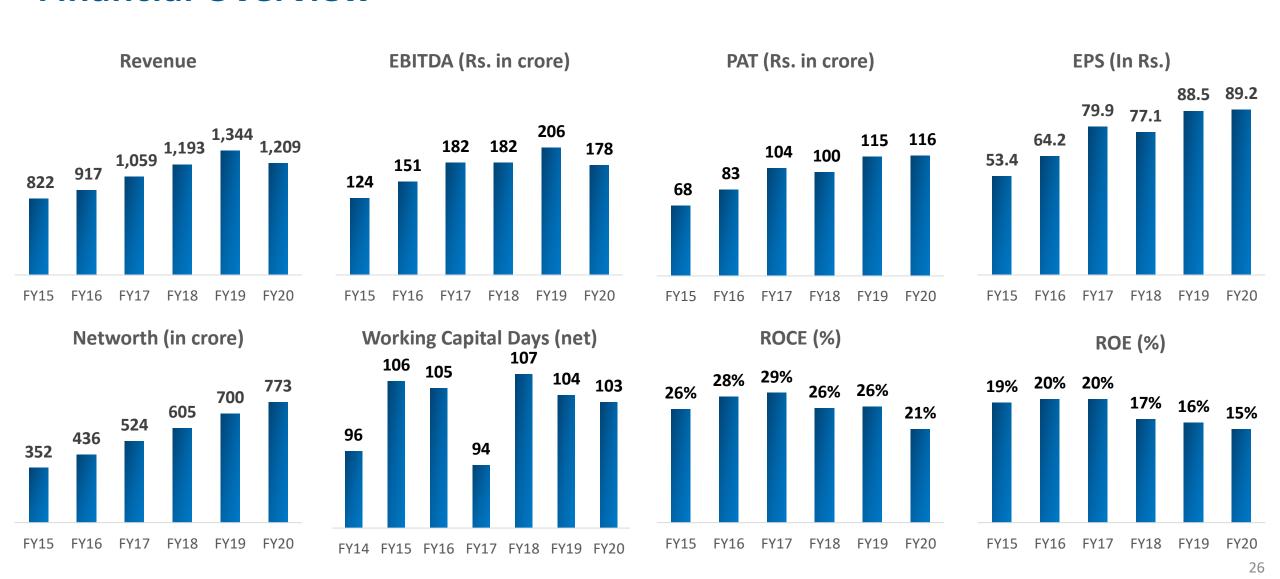


Dealer App



Financial Overview







Abridged P&L – Standalone – Period ending 30 June 2020



Particulars (Rs. crore)	Q1 FY19	Q1 FY20	Y-o-Y Shift	FY19	FY20	Y-o-Y Shift
Revenue from Operations	267	143	(47%)	1,344	1,209	(10%)
Other Income	3	7	136%	16	16	(1%)
Total Income From Operations (Net) 270		149	(45%)	1,359	1,225	(10%)
Total Expenditure: 232		136	(41%)	1,153	1,047	(9%)
Raw Material expenses (costs of material consumed)	123	73	(41%)	646	585	(9%)
Employee benefits expense	40	31	(22%)	156	160	3%
Other expenses	69	32	(54%)	351	301	(14%)
EBITDA (includes Other Income)	38	14	(65%)	206	178	(14%)
EBITDA margin (%)	14.1%	9.0%	(510 bps)	15.2%	14.5%	(70 bps)
Finance Costs	1	1	(12%)	3	4	36%
Depreciation and Amortization	8	8	6%	23	33	43%
PBT	29	4	(85%)	180	141	(22%)
Tax expense	10	1	(85%)	65	25	(62%)
PAT	19	3	(85%)	115	116	1%
PAT margin (%)	7.1%	1.9%	(520 bps)	8.5%	9.5%	100 bps

Note: Due to Implementation of Ind AS 116 on Leases there has been an increase in EBITDA and Depreciation. Net Impact on PAT is negative in the initial years. Results are not strictly comparable with the prior period.



